

A60 Pair | IMC

SPECIFICATIONS

Frame 14 GA. Stainless Steel 316L (ASTM A240/A240M)

Door 14 GA. 3-1/8" Thick Stainless Steel 316L (ASTM A240/A240M)

Paint Prime painted

Hinges Stainless Steel Lift-Off
Insulation Fire-Rated Marine
Lock Mortised Lock (3-Point)

OPTIONS

Door Types F and V (Active Leaf)

F (Inactive Leaf)

Frame Types Z, ZG, F2, F3, F5, F6

Paint Baked Enamel/Powder Coat

Stainless Steel Finish Matte

Vision Panel Contraflam 10" x 10"

Lock 3 Point Mortise Panic Device

Customizations Size and Weather-tight

Applications

Sizes (up to) 84"W x 90"H Scheduled Opening

80"W x 103 ½"H (Tallest) 96 ½"W x 86 ½"H (Widest)



CERTIFICATIONS

IMO / FTP U.S.C.G. #164.136/126/0



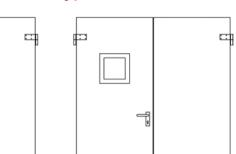




 \Rightarrow

FLUSH

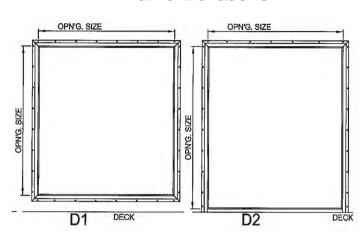
Door Types



"V" VISION

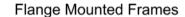
F3-A

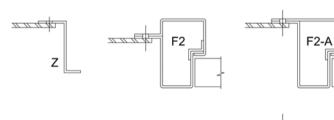
Frame Elevations



Frame Types

 \Box





F3



